
# Place Value Practice Sheets

# Made by Liesl homeschoolden.com

## Place Value Practice Sheets



homeschoolden.com

#### ©homeschoolden.com

#### **Copyright Notice:**

Feel free to make as many copies as you need for your kids or the students in your classroom.

This file may not be shared with others.


This file may not be uploaded to any file sharing website.

You may not reproduce, repackage, or redistribute the contents of homeschoolden.com downloads, in whole or in part, for any reason.

Clipart Credit: Clipart was purchased from ScrappinDoodle.ca and canstockphoto.com

Vame:			
141110	 		 

Place Value Write how many thousands. Write the total number.




Vame:	

Place Value Write how many thousands. Write the total number.



Vame:	


Place Value Write how many hundreds. Write the total number.




7 hundred 700




\_\_\_hundred



\_\_\_ hundred




hundred



\_\_\_\_hundred



hundred



hundred










hundred

Vame:	


Place Value Write how many hundreds. Write the total number.




7 hundred 700





3 hundred 300





5 hundred 500











		Name:	
<b>Place Value</b> Write how many Write the total number.	hundreds and the	ousands.	Tioo Tioo
thousand	hundred	thousand	hundred
0000 0000 0000			
thousand	hundred	thousand	hundred
	 ©homescl	hoolden.com	

	Name:
<b>Place Value</b> Write how many hundreds and th Write the total number.	nousands.
	TIOO TIOO TIOO TIOO TIOO TIOO TIOO TIOO
thousand 5 hundred	2 thousand 9 hundred
4.500	2.900


©homeschoolden.com

ame:
------


**Place Value** Write how many hundreds and thousands. Write the total number.



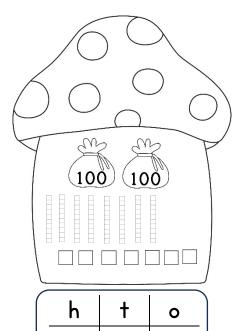





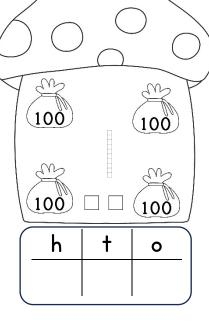
$\left( \right.$	h	+	0




h	+	0	
			_
	h	h t	h t o





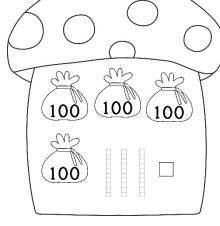




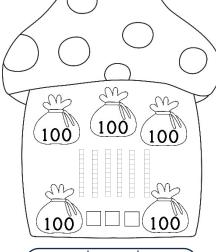
Place Value Write how many hundreds and thousands. Write the total number.







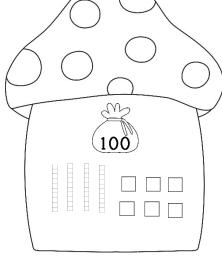
h	+	0
<i>L</i> _	(7)	1
L_	131	




h	†	0	
5	6	3	_
ļ	-60		

100 100


	_	I	Ì	)
	h	†	0	
_	2	8	7	_



	h	+	0
_	4	1.1	6
	4	11/	``````````````````````````````````````




h	+	0
4	1	
Ĺ	+10	()



h	+	0
6	0	8


©homeschoolden.com


#### These are just some of the packets we have available! homeschoolden.com/store







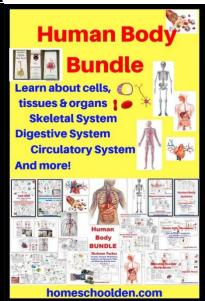


















#### These are just some of the packets we have available! homeschoolden.com/store




























#### **Earth Science & Physical Science BUNDLE**












## Earth Science & Physical Science BUNDLE of 10












#### **Big Animal BUNDLE**

The **Big Animal BUNDLE** includes 8 packets. 1) Animal Unit, 2) World Animals Packet, 3) Rainforest Packet, 4) Life Cycles Packet, 5) Winter Packet – plus several mini units 6) the Cicadas Packet and 7) the Chameleon Packet. 8) the Wolves Mini-Unit.




























#### **Nature Studies BUNDLE**

#### A new and growing bundle!

# NATURE STUDIES BUNDLE


This is a NEW and GROWING BUNDLE!






#### **Biology BUNDLE**


The Biology BUNDLE includes the 1) Biology Unit, 2) Cells Unit, 3) Scientific Classification & Taxonomy Unit, 4) Botany Unit, 5) Ocean Unit, 6) Pathogens Unit (Bacteria, Viruses and more), 7) The Cell Cycle and Mitosis












# Biology BUNDLE of 7











#### **Human Body BUNDLE**

#### The Human Body BUNDLE includes 10 PDFS

- A Human Body Systems Packet an overview of what Human Body Systems are and how they work (in general) from cells, tissues, organs to body systems.
- Skeletal System (bones, joints, tendons, etc.) This unit has lots of hands-on activity ideas!
- Digestive System this unit also has a lot of hands on activities!
- Circulatory System with a really fun hands-on activity to trace the path of blood throughout the body!
- Muscular System three main types of muscles, voluntary and involuntary muscles, how these three muscle groups work, and the functions of these muscles.
- Nervous System covers the functions of the central and peripheral nervous systems, the anatomy of the brain, neurons and more
- Reproductive System
- Endocrine System



## **Science BUNDLES**

Let me provide quick links to these pages for you below.



We often try to do 6-8 science units each year in the major science areas. We have these science bundles available, but our packetsare also sold separately. Remember that all of our resources are **PDF digital downloads**.

### **Science BUNDLE links:**

- Earth and physical science,
- Animal Bundle Zoology,
- Nature Studies BUNDLE
- Biology Bundle of 7,
- . Chemistry Bundle,
- Human Body Bundle

We would rotate through our science units tackling different topics in those areas each year. Then we often came back a few years later and did these same units again (and in more depth). I have three kids (each two years apart) and we did science and history together throughout elementary and middle school.

I would often ask the kids if they remembered a topic. They were good about saying they needed to review it briefly or to go over a unit in more depth again.

Again, I have bundled our materials together and wanted to help you navigate our website so you can see if any of our units are helpful for your family (or the students in your classroom). The <a href="Earth Science Page">Earth Science Page</a> shows what units are available, similar to the pages I created for the <a href="Big Animal Bundle">Big Animal Bundle</a>, <a href="Biology Bundle of 7">Biology Bundle of 7</a>, <a href="Chemistry Bundle">Chemistry Bundle</a>, <a href="Human Body Bundle">Human Body Bundle</a> and <a href="Spelling Bundle">Spelling Bundle</a>. You can purchase various bundles, but <a href="you can also purchase these packets separately">you can also purchase these packets separately</a>. We tend to be \*very\* visual, so our worksheets and notebook pages include a lot of images!