### **Homeschool Conference Handout**

### If you have any questions, feel free to email me!

### Liesl@homeschoolden.com

### **Free Homeschool Conference Handout**

#### HomeschoolDen.com

2 CH.

63

trimes coming up through land high school. Up until r and science together, so 0 when we covered a partice of only on land inal, so I created

Million Light I have the



### homeschoolden.com -

#### HomeschoolDen.com

Don't let

A Few Tips for Homeschooling Without Fooling Overwhe

2. Stay peri 3. Think also of any di Dentities of summing the year

- ed to end a unit early, change
- started homeschooling. Peol confider tool the plurge because you believed it will be hard. You'll have a lot to jugg
- our time together. (herich sec





ony about what your friends are d bool day or writes all non parts of their day alls you shout their home is story! Know that there

gree by.

na note, don't fiel like you have to orver "wveryfi des in your kols" education. Kessenden, you are h - day't cover a cartain tepic, they will be just find

Expensing performance – The kich are pring to baker, fight, he treat, he modely. Ye summittivest, anotom. All of this is summit? The kind to presented and this waves to poor higgers are. As you have puttient when you don't put mough observed? Then was can. Done it holds are you when the kinh fight yours silv things. Thy to anticipate the backs to aroun and at a set routing in fishers the yet wave fight.

un do it all - Sometimes we get grand will be whished away magically, the k mice." The reality is there is lot of give

Homaschooling is a full-time job and when you add in all the other dema a challenge to get it all done. Remember, when you choose to do one th sumations also. Know that is mind with all the states you'll be existence?

#### HomeschoolDen.com

Do you believe education can be exciting, inspiring, and full of joy? We do tool I love the quee by William Buder Yean. "Education is not the filling of a pail, but th lighting of a fee." It's about partiag the kids an obvied, expressed, and fired up about learning (whi al Resources: You will find hundreds of m



### HomeschoolDen.com

Hi! I'm Liesl! I have three kids and we homeschooled right from the very start. My kids have each had a different experience coming up through elementary, middle school and high school. Up until high school, we did history and science together, so they were different ages when we covered a particular topic (thus, our packets and units are homeschool family friendly and often suit a range of ages!)

We were very visual, so I created notebook pages with a lot of images and included lots of hands-on activities to keep them all engaged!

Along the way we dove in and explored many different topics. I wanted my kids to be inspired and excited by what they learned.

We often returned to cover a topic in more depth every few years. For example, we first did Earth Science when the kids were ages 4,6 & 8, but did it again every few years going into more depth and adding in new material. We did similar things with cells, botany, human body systems and various history topics from Ancient Egypt to modern history!

You can visit us https://homeschoolden.com/store/





### HomeschoolDen.com

### Do you believe education can be exciting, inspiring, and full of joy? We

**do too!** I love the quote by William Butler Yeats, "Education is not the filling of a pail, but the lighting of a fire." It's about getting the kids involved, engaged, and fired up about learning (while juggling the rest of life too!)

**Helpful Homeschool Resources:** You will find hundreds of resources over at our website! We have a free homeschool planning guide, a free daily/weekly homeschool planner, seasonal printables, notebook pages (from Genghis Khan to Natural Disasters and more!), packets and units, dozens of free grammar sheets (comma rules practice sheets, etc.), homeschool encouragement, teaching strategies, hands-on activity ideas and much more!





**Hands-On Homeschooling:** I love creating curriculum and love making things engaging and fun for the kids. Be sure to visit this hands-on activities page: <u>homeschoolden.com/hands-on-homeschool-activities/</u> I shared TONS of pictures! (You'll find a free printable list of homeschool teaching strategies and activity ideas there.)



**Free Resource Guides:** These are FREE 35+ page resource guides that I put together to help answer some basic questions: What subjects should I teach my 2<sup>nd</sup> or 5<sup>th</sup> or 8<sup>th</sup> grader? Where do I start? How do I know what to teach my kids? These are some of the units and topics our family covered in these years. It might provide a starting point for those of you just starting your homeschool journey and may give you an idea or two if you've been at this homeschool thing for a while! We have resource guides for K-1, 2-3, 4-5 and 6-8.

#### homeschoolden.com/new-to-our-blog-start-here

Nocturnal Animals Aquickstudy of Opssums, Raccons, Skunks, Beavers	Animals of the African Savanna This set is included in our 100- page World Arminis Packet	States of Matter 50+ page Packet condensation, sublimation, deposition condensation, sublimation, deposition, sublimation, deposition condensation, sublimation, deposition, de	Are you tired? Feeling overwheimed? Letting things slide? You are not alone! UP WAYS TO AVOID HOMESCHOOL BURNOUT LOWERSCHOOL BURNOUT HOMESCHOOL BURNOUT! HOMESCHOOL BURNOUT!	Layers of the   Atmosphere   S0+ Page Packet   Utility   Utility   Description   Atmosphere   S0+ Page Packet	Magnetism Unit Hands-On Activities Notebook Pages Megnetic Fields, the Magnetosphere, Animal Migration, and Morel

### **Our Store: homeschoolden.com/store**

## Science Bundles

Big Animal BUNDLE Biology BUNDLE Human Body BUNDLE Earth Science and Physical Science BUNDLE Chemistry BUNDLE

Our Packets are PDF digital downloads.

Units can be sold separately or in the BUNDLE options you see above.

homeschoolden.com/science-units/

### HomeschoolDen.com



First, congratulations taking up homeschooling! I want to say that you're awesome! All homeschoolers need to high-five and encourage one another!! And, while I hope you find some inspiration and/or good ideas on our blog, take it all with a grain of salt... A blogger like me loves to write and share on good days and in good moments, but I can guarantee I'm shoving a mess aside to take pictures or (AND!!) not turning the camera to the laundry piles, paper piles, and so forth!

We all feel overwhelmed, inadequate and inexperienced at times because we're always dealing with a new phase in our kids' lives. I also wanted to say that our homeschool looks a lot more traditional/scheduled when I write some of our posts (especially those posts that condense three or four years of projects and activities into one post!!) ... but it isn't our reality. At times we have plans, but it all goes out the window. I know that's normal and then just try to jump back in the next day. I feel compelled to say all that because we all struggle to find our "groove" with homeschooling. Every family is on their own journey and I \*know\* you'll be awesome because no one knows your kids better than you do!!

### A Few Tips for Homeschooling Without Feeling Overwhelmed

- 1. You are not alone! We all have times when we feel inadequate, overwhelmed, or inexperienced... but think about the whole picture. You have amazing kids. They've already learned so much from you. You *can* do this!
- 2. Stay positive and focus on the small (and big) victories.
- 3. **Think about dinner** early in the day! I'm often pretty drained and tired by the evening. It feels great if that piece of my day is taken care of.
- 4. **Don't compare your reality to your thoughts, plans, and aspirations before the school year began.** In the quiet of summer, I often have (and make!) big plans. But, if we don't get to everything I planned over the course of the year, I just put it on the back burner for later!
- 5. Similarly, **don't compare your homeschool** to what you see on blogs, Facebook, Pinterest or even the stories you hear from friends. That's just a partial, incomplete glimpse of someone's day.
- 6. **Protect your time** make sure you turn off the computer, say NO when you need to, let the answering machine pick up.
- 7. **Create a enthusiastic, supportive atmosphere**: Focus on having an enjoyable learning experience together... which means feel free to stray from the curriculum, follow rabbit holes, and spend an entire day focusing on something unexpected but engaging to the kids! That's when true learning really takes place!
- 8. Aim Small: It's easy to worry about the big picture, but for me I need to focus on just one week at a time. We \*love\* hands-on activities, so I try to plan out just one or two for the week. I look forward to those moments when the kids are \*excited\* and \*engaged\* so I really try to make sure those happen. Find what excites and motivates you and your kids and add in just one or two a week. It could be anything from <u>lapbooks</u> to experiments, reading together to field trips.
- 9. You are never behind! There is no one that says that the kids \*have\* to have gained mastery of a certain skill or learned a certain topic/subject by a certain grade or age. You are on a long journey together.
- 10. Get help when you can: Enlist help from your spouse, the kids, extended family. Hire teenage help. Think about joining a co-op (but don't feel obligated!)
- 11. Plans are not engraved in stone: If you need to end a unit early, change curriculum, stop reading a novel halfway through, do a unit later (I can't tell you how many times we've had to do this!), take time off... Do it!
- 12. **Remember all the reasons why you started homeschooling.** Feel confident in your choice. You didn't make this choice lightly or frivolously. You took the plunge because you believed it was the right thing to do at this point in time. It will be challenging. It will be hard. You'll have a lot to juggle. But it will also be rewarding, memorable and full of surprises along the way!
- 13. It all boils down to LOVE! Love your kids. Love your time together. Cherish each other. Build memories. Nurture and care for your family. And love learning along the way.

### Don't let any of these ruin your homeschool day...



**Comparison** – Every homeschool is unique. Don't worry about what your friends are doing. Don't feel like your homeschool has to incorporate every project on Pinterest. Don't compare someone's best day to your worst day. Remember that when someone tells you about their homeschool day or writes about homeschooling online they are probably not telling the whole story! Know that there were parts of their day that did not go as planned. Parts of their day they wish had gone differently!

Letting time be eaten away – Make sure you have some clear boundaries for yourself and the kids – about electronics, answering the phone, doing one more chore, putting away just one more dish. If you sit down at the computer, time is very likely to slip by too quickly. You don't want to glance up and notice that an hour has gone by. Dishes will wait, you can return a phone call in an hour. Be mindful and protect your homeschool time.

**Being a slave to the curriculum** — There are times when a particular curriculum won't work. Remember, no curriculum is perfect. A curriculum might work well with one child and not with another. Don't be afraid to ditch the curriculum and turn to something different.

And on that same note, don't feel like you have to cover "everything" in a certain time-frame. No matter what, there will be holes in your kids' education. Remember, you are helping them develop skills for life-long learning. If they don't cover a certain topic, they will be just fine!

Curriculum plans and guidelines are just that... You can't really be "behind" if your kids are learning and growing, so take your time covering the material, take those field trips.

**Expecting perfection** – The kids are going to bicker, fight, be tired, be moody. You are going to feel sluggish, unmotivated, anxious... All of this is normal!! Be kind to yourself and take some time to really know what your triggers are... Are you less patient when you don't get enough sleep? Then make sleep a priority if you can. Does it bother you when the kids fight over silly things... Try to anticipate the situations where they are likely to argue and get a set routine in place to try to avoid those.

**Thinking you can do it all** – Sometimes we get grand visions in our head that we'll wake to baked bread every morning, dishes will be whisked away magically, the kids will be *begging* for the next amazing lesson... Ahh... wouldn't that be nice? The reality is there is lot of give and take in homeschooling.

Homeschooling is a full-time job and when you add in all the other demands on our time... well, it's definitely a challenge to get it all done. Remember, when you choose to do one thing, you have made a choice NOT to do something else. Keep that in mind with all the plates you'll be spinning this year!





## Big Animal BUNDLE







The Big Animal BUNDLE includes 8 packets. 1) Animal Unit, 2) World Animals Packet, 3) Rainforest Packet, 4) Life Cycles Packet, 5) Winter Packet – plus several mini units 6) the Cicadas Packet 7) the Chameleon Packet and 8) the Wolves Mini-Unit.

Big Animal BUNDLE 2 includes 11 packets — all of the above plus The Mitten Packet, Dinosaur Packet and Australia Unit. 1) Animal Unit, 2) World Animals Packet, 3) Rainforest Packet, 4) Life Cycles Packet, 5) Winter Packet – plus several mini units 6) the Cicadas Packet 7) the Chameleon Packet 8) the Wolves Mini-Unit 9) The Mitten Activities Packet 10) Dinosaur Packet 11) Australia Unit.

# Biology BUNDLE Units





The Biology Bundle of 7 includes these 7 packets:

1) Biology Unit (Biomes, habitats, food chains/webs, feeding relationships) – (170 pages)

2) Scientific Classification & Taxonomy Packet – Animal Kingdom, Scientific Naming, Taxonomy Chart (Domain, Kingdom, Pylum, Class, Order, Family, Genus, Species) with notebook pages, games, activities and lab ideas (100 pages)

3) Ocean Unit & Layers of the Ocean/Ocean Zone Activities (100+ pages)

- 4) Cells Unit (150 pages)
- 5) Botany Unit (80 pages)
- 6) Pathogens Unit (100 pages)
- 7) The Cell Cycle and Mitosis (50 pages)

• Skeletal System (bones, joints, tendons, etc.)

Human Bod

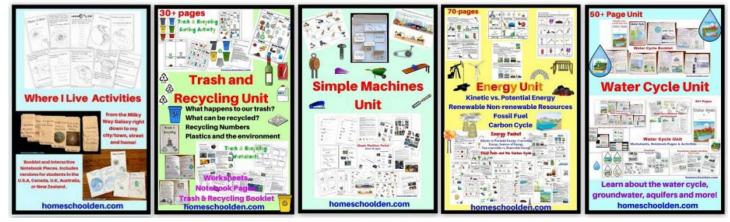
- This unit has lots of hands-on activity ideas!
- Digestive System this unit also has a lot of hands on activities!
- Circulatory System with a really fun hands-on activity to trace the path of blood throughout the body!
- Muscular System three main types of muscles, voluntary and involuntary muscles, how these three muscle groups work, and the functions of these muscles.
- Nervous System covers the functions of the central and peripheral nervous systems, the anatomy of the brain, neurons and more
- Reproductive System
- Endocrine System

## Earth Science and Physical Science

# BUNDLE



### Earth Science & Physical Science BUNDLE of 10




**Earth Science & Physical Science BUNDLE of 10** 1) Earth Science Unit, 2) Layers of the Atmosphere Unit, 3) Magnetism & the Magnetosphere, 4) Weather & Natural Disasters Unit, 5) Rocks and Minerals Unit 6) Water Cycle Unit, 7) Where I Live Activity Packet – My galaxy, solar system, planet, continent, country, state, town, and home! 8) Environmental Studies: Trash and Recycling Unit; 9) Energy Packet: Kinetic vs. Potential Energy, Types and Sources of Energy, Renewable and Non-renewable Resources, Fossil Fuels, the Carbon Cycle 10) Simple Machines



# Chemistry Units

### **Chemistry BUNDLE of 6**



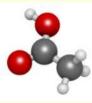
### **Our Chemistry BUNDLE of 6 includes 6 packets.**

- Introduction to Chemistry Size of Atoms Mini-Unit
- States of Matter Packet
- Properties of Matter Packet
- Electricity & Circuits Packet
- Chemistry Packet
- pH scale Acids and Bases Worksheet Packet



The Chemistry BUNDLE of 8 option includes the units above plus the lons & Isotopes Unit and Organic Chemistry Unit.












## Which Science Units



## should we study in our homeschool?

K-8th



## **Free Printable Checklist**

### Science in the Elementary and Middle School Years Homeschool Checklist

Science in the Elementary and Middle School Years Checklist: The science of the science and anyon well some a domains, and addite does. We share a the region are that see, only the page are any dott. We page a science of the and (any science) and the science of the science of

The Human Body Solar Total Total Total Total Internative Trans (dis. et) Center of Total Total Total Parties of Total Total Parties of Total Tot

Fairs and Assault Cells Cell Practice all Process Cell Practice all Process Cell Practice all Practice Cell Practice all Assault Cell Practice and Assault Decide and Aspecticion Life Coline and Aspecticion

General Planosystem Omnics Aureals Utor on menu adqueros, mond kalenes, mond Sour

ouncervains - contrain or endraganed' animals, (This is in anyone to precised year) pare - 1-61, and have is a segment checking for that Chernforcen, resources Registers, splicture, date, online lamb's, pares, queue Officient games Comp games

Construction of product and provide the set of the

Populare Dramer Anna univer ad ployatogy Chemistry Anna: Makedan Anna: moute - pendir take

Gampier . S	shuferest
Containe C	
Degaint Cite	mirey - dimaney of caboa
	Astronomy
Gar Torres	Construction of the second
hte	and write plants, astrong belt
5008	and the second se
Sea er	
dals of 5 s	11
Cupura .	We have a second s
	Earth Science
white h	oney of the Earth
ands Larb	- Bendynes
tanks & MA	areas - reducedary, samacership, issues reduc
laft cycles	ands - rollandary, saturatifie, quarter rolla
- armete	
tarts + Mag	1713
1873 1 8471	esent - mangee to Earth's eartaine
pEasts	ALC: MARKET
+0.4	dunges Intelligent
5.6	caster novariant, volument, earliquiant
	has Earth's surface changed
Codor	
and a	10
	r ác
Cal	egound + she
O(M	ad. Tubu
	Code
6.065	pen Circle nerr Circle
	Har Cycla
- 14	gen Critte na Critte
C 819	a Colle
	plana Colle
- 10	Onla
150	
	Physics
iospie Mari	
peed, force	samp motion press, but, had handle, conductors, convertion, reductors
all and op	19
Settich:	
	pinte worm, spaal, Supranos, warelaugh, amplitude

### homeschoolden.com

### Don't forget we also have FREE Curriculum Resource Guides that share some of the units, topics and skills we covered in our homeschool! While your journey will look completely different from ours, sometimes it is helpful (and gives you new ideas) to see what another family has done in their homeschool.


**Creating Your Own Homeschool Curriculum:** These are some resources I made that might be helpful as you create your own homeschool plans. I put together these free resource guides to help answer questions like... Where do I start? How do I know what to teach? What units did you kids do when they were in Grade?

### These are somewhere between 30 and 50 pages and are FREE to download!


• Creating a Homeschool Curriculum: Kindergarten – Grade 1 (Free!)




• Creating Your Homeschool Curriculum: Grades 2-3, Resource Guide (Free)



<u>Creating Your Homeschool Curriculum Grade 4-5 — Free Resource Guide</u>



<u>Creating a Homeschool Curriculum for Grades 6-8 - Free Resource Guide</u>



• Free Resource Guide for Homeschooling High School - Grades 9-12

