## Sight Word Games



## **Directions:**

Print out several copies of the word cards on card stock. (Laminate if desired.)

Each player needs a token to move around the board.

Shuffle the cards well. Place them face down in a pile.

Each player takes a turn taking a card, reading it, and moving his/her token to the next spot on the game board.


The first player to make it into the end square with the correct word wins the game!

There is also a printing practice page that go along with the words in each set of games.

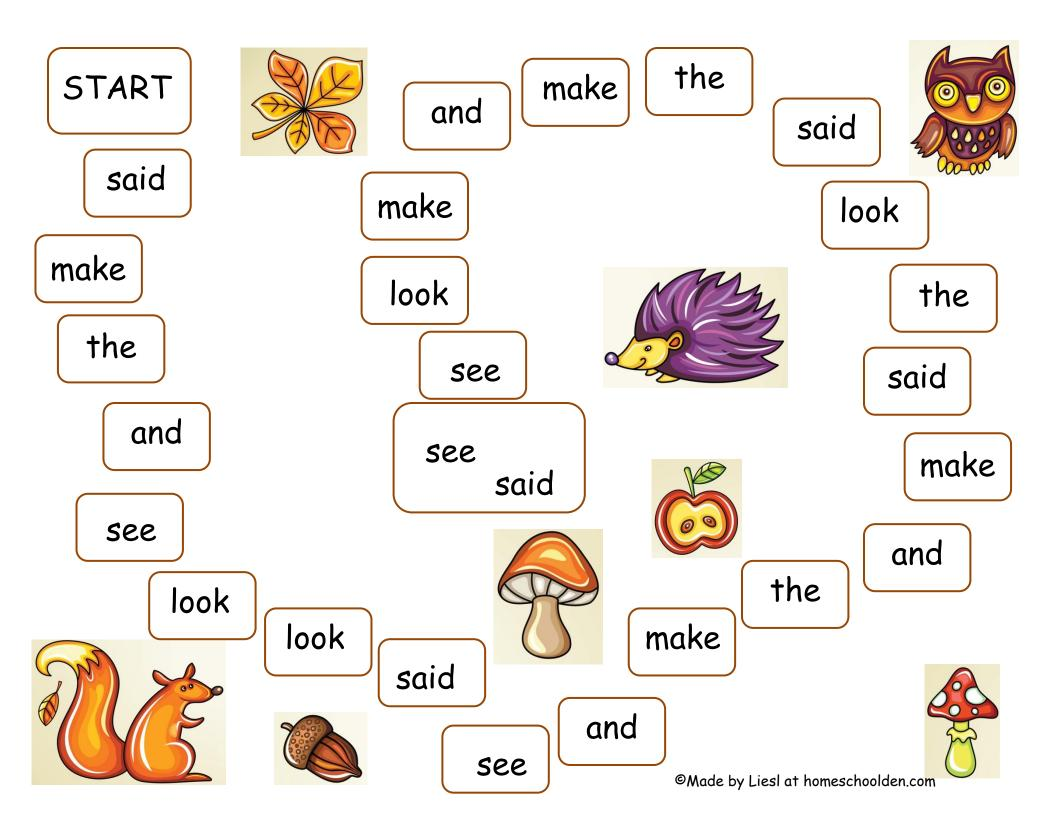
Sight Word Game	Sight Word Game	CVC Word Game
1	2	3
said	big	cat
make	can	bat
the	for	pot
and	two	dot
see	blue	fit
look	yellow	sit 🥟







Sight Word Game 1 said make the and see look



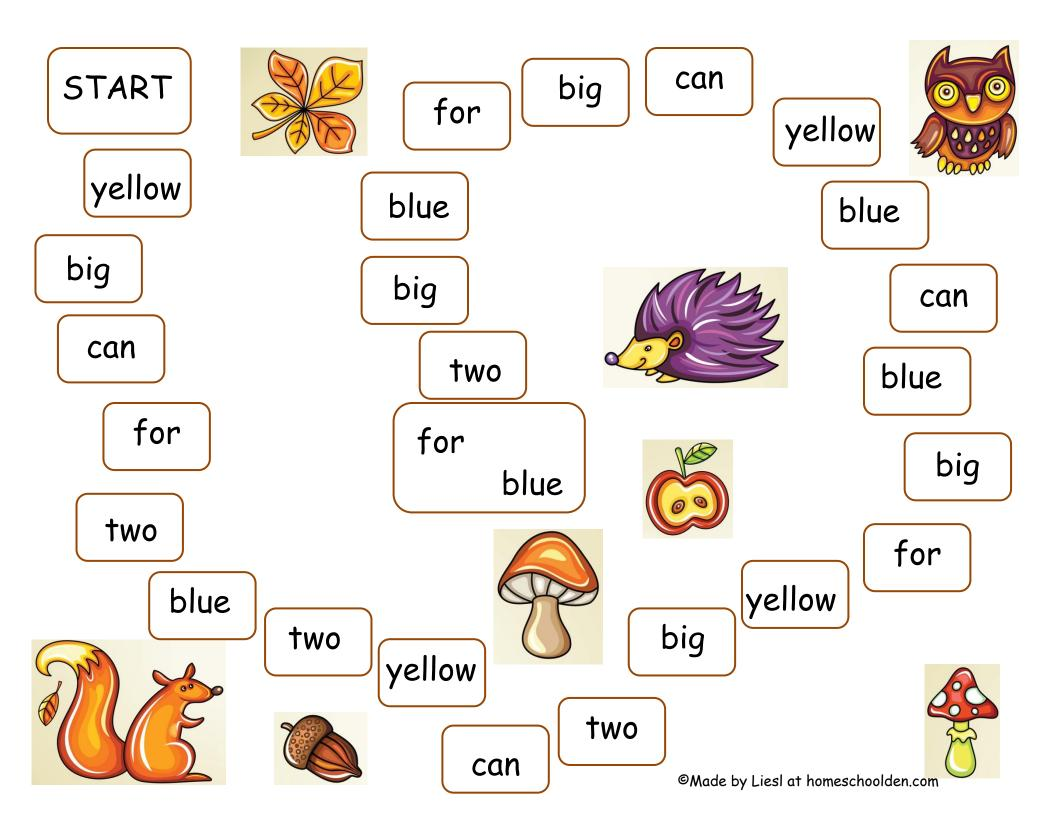
make see and look soid make see and

look soid the state of the s make see ond look said the make







Sight Word Game 2 big can for two blue yellow



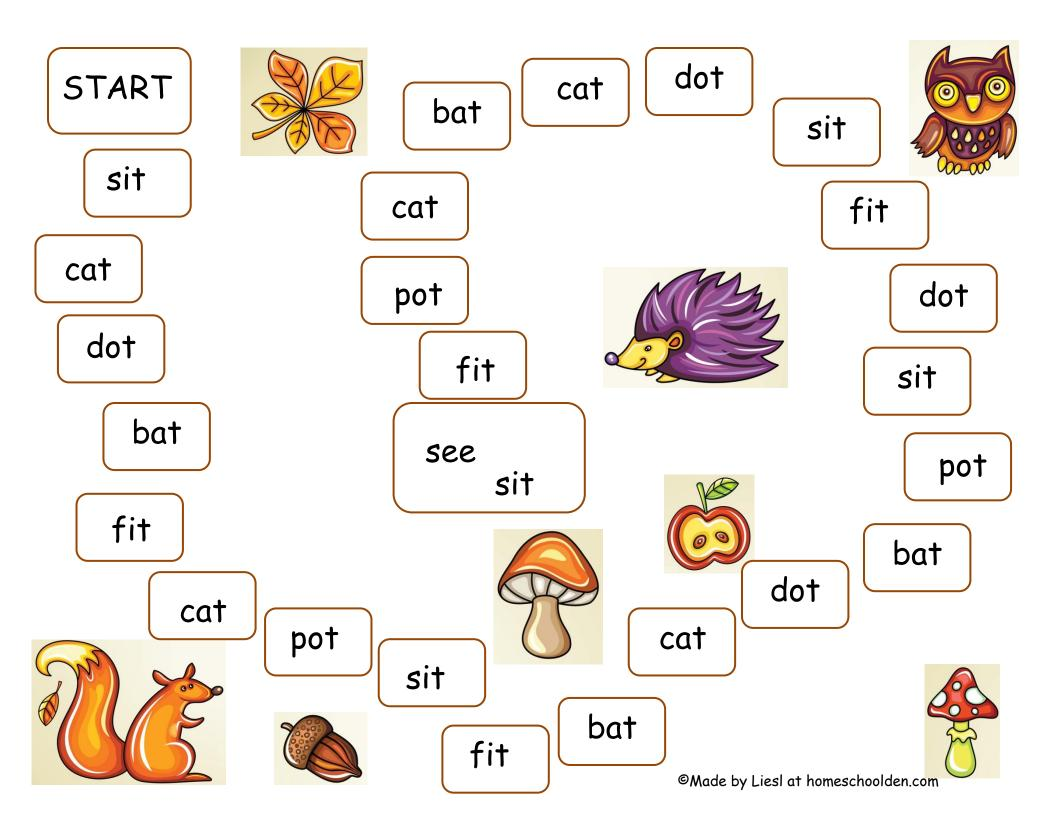
 $\circ \circ$ CON for †w o blue yellow CON for  $\uparrow \lor \bigcirc$ 

blue yellow CON Ť O ľ  $\pm \mathbf{W}$ blue yellow  $\left| \begin{array}{c} & \\ & \\ & \\ \end{array} \right|$ CON





CVC Word Game 3 cat bat pot dot fit sit



	cot
SİT	
pot	cat
	$\mathbb{S}^{\circ}$
	pot
	bot
Sİİ	dot
pot	
bat	COT
dot	Sit



Color the word said in red.

Color the word **two** in green.



make	two	cat	fit
said	big	sit	said
pot	and	two	the
the	blue	can	yellow
bat	fit	said	make
see	cat	bat	dot
can	yellow	and	two
two	said	pot	dot
look	see	for	for
for	look	two	blue
two	big	sit	said

Color the word the in orange.



Color the word make in purple.



the	for	cat	fit
bat	big	sit	the
pot	and	make	the
the	blue	can	yellow
said	fit	make	make
see	cat	bat	dot
can	yellow	two	make
the	said	pot	dot
look	see	for	for
for	look	the	blue
make	big	sit	the