Contig Math Game

14	2	7	16	4	10
6	13	9	15	1	5
17	3	15	8	12	18
16	11	1	13	18	4
10	5	14	9	2	11
12	7	6	3	8	17

You will need 3 dice.

Directions:

- Player 1 tosses the three dice. Using either addition or subtraction, create a number problem with the three numbers on the dice. Cross off the square with that answer. For example, if you rolled a 5, 3 and 6... you could do 5-3+6=8 or you could do 6+5-1=10... So, you could cross off either the square with an 8 or the square with a 10. (Or any other answer that uses all three of the numbers on the dice.)
- A player gets one point for the square they cross off and a point for every square it touches that is already marked off! (Highest possible number of points per round is 9.)
- The player with the most point at the end wins!

Four in a Row Math Game **|6** 9 14 12 15 3 h 5 12 13 18 8 2 **16** 6 | 7 2 15 13 5 18 |4

You will need 3 dice.

Directions:

- Player 1 tosses the three dice. Using either addition or subtraction, create a number problem with the three numbers and cross off the square with that answer. For example, if you rolled a 5, 3 and 6... you could do 5-3+6=8 or you could do 6+5-1=10... So, you could cross off either the square with an 8 or the square with a 10.
- Then, it is the other player's turn.
- The player that gets 4 in a row (horizontally, vertically or diagonally) wins the round!

Be sure to check out <u>our store</u> for more of our packets!

http://homeschoolden.com/store/

Science: We \blacklozenge love \blacklozenge hands on activities. We have packets on Earth Space Science, Simple Machines, the States of Matter, Electricity and Circuits STEM unit, Cells Unit, Human Body Systems, the Digestive System, the Ocean, World Animals, Animal Characteristics, Dinosaurs and more!!



History



Math - Including place value, addition & subtraction packets and our 175+ page bundle of multiplication packets with games, skip counting activities, multiplication fact worksheets and more (12 pdfs!)



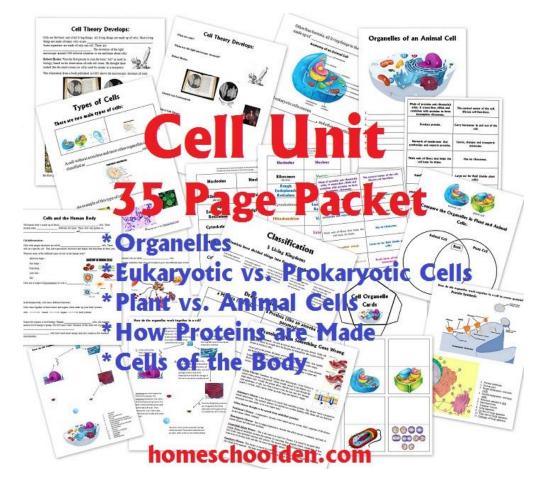




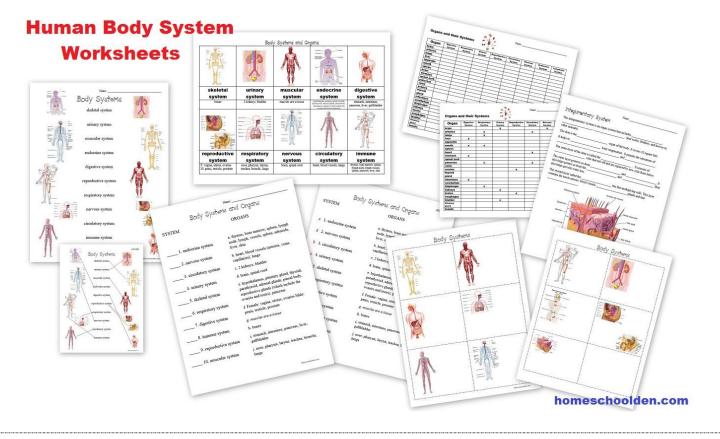
Simple Machines Packet (30 pages)



<u>A Study of Cells</u> (35 pages)



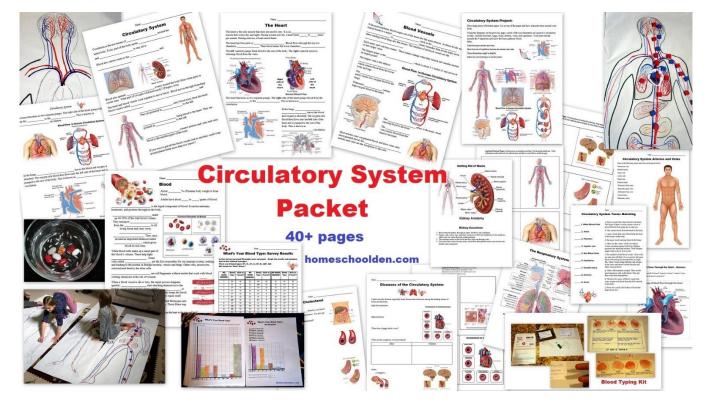
Human Body Systems (25 pages)




Digestive System Packet (40 pages)



<u>Circulatory Packet</u> (40 pages)





8

Solid

.....

A F

has weight


homeschoolden.com

Physical and Chemical Properties of Matter (45 pages)

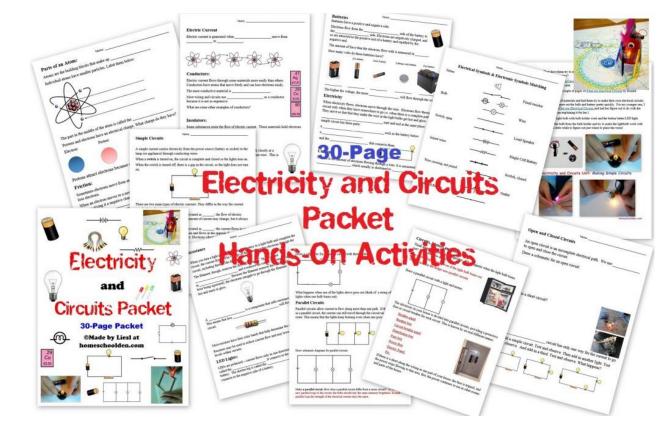
Liquid

609


10




STEM: Electricity and Circuits Unit (30 pages)




Biology Packet (60+ pages)




Ocean Packet (65+ pages)



Scientific Classification & Taxonomy Packet (60+ pages)



Animal Packet (Vertebrates-Invertebrates, Animal Characteristics and more)





World Animals Packet 60+ page Packet






<u>Winter Packet: Earth's Axis/Seasons, The Arctic vs.</u> Antarctica, Polar Animals and More (75+ pages)







Civics and Government Unit (45 pages)



World Facts Packet Do your kids know the 4 largest countries? Which countries have the most people? The longest river? This packet covers basic world and U.S. facts.



Age of Exploration Packet




Causes and Events Leading the American Revolution Unit



Slavery and the Civil War Unit



Feudalism Packet



Middle Ages Unit Feudalism Activities





Feudalism Simulation Activity Draw cards and see what your fate is. Will you survive the Middle Ages?!!!



The "king" sat at the top of the hill in this castle. If you drew certain cards you had to run up the hill to serve the king. To the right, peasants are "working" hard in the fields.




Renaissance and Reformation Unit




homeschoolden.com





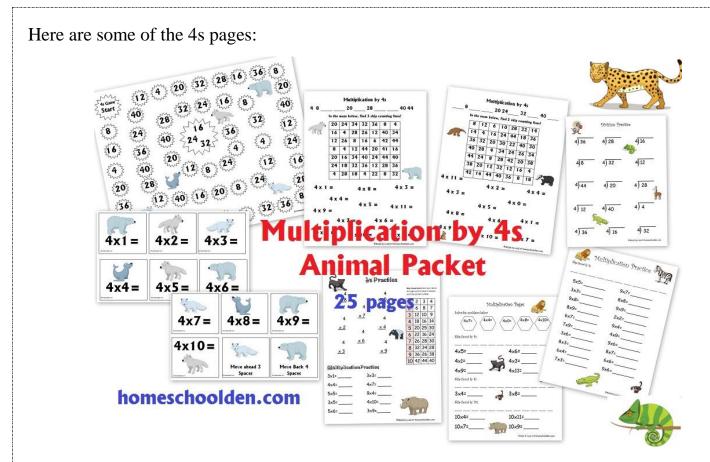
Learning the Multiplication Facts: As my daughter moved into learning her multiplication facts I looked around for the kind of multiplication practice that would help her. The math book she was using went through the math facts a bit too quickly for her. She needed quite a bit of repetition and wanted bright, colorful worksheets. I wound up making my own sets of practice pages and games. She loved that! Be sure to check out our Multiplication Bundle here at this post: Learning the Multiplication Tables 2s thru 9s (or see the purchase link to buy our bundle of 12 pdfs in <u>Our Store</u>) Here are some sample pictures:

There are actually more than 225 pages... I keep adding to the bundle! ③



What order did my daughter learn her math facts? 2s, 5s, 10s, 3s, 6s and 7s (because those skip counting songs were easy for her!), 4s, 9s, 8s.






And, here are some of the 8s.

	Multiplication by 8s 8 40 56 In the mace below, find 3 skip consting lines from 20 8 34 32 36 8 88	0 88		85 PRACYICE 8 8 8 8 10 10 10 10 10 10 10 10 10 10 10 10 10	
4	16 4 28 24 16 40 80 24 26 6 16 32 72 48 8 32 40 44 64 56 64	~~~~~~~~~~~~~~~~~~~~~~~~~~~~~~~~~~~~~~~	્રે હિંગ્યું છે.	8 8 8 8 <u>×4</u> ×10 ×6 8	2 14 16 12 3 22 24 23 4 32 31 33 5 48 40 46
W. C.	56 48 34 40 56 80 72 64 18 80 36 48 16 88 4 72 88 40 32 24 8	🏽 酇 🆓 Multip	lication by 8s	8 ×11 8 8 ×11 ×8 ×7 8 8	6 46 36 48 7 54 58 56 8 65 66 64
	8 x 1 = 8 x 8 = 8 8 x 4 = 5 = 8 x	Souther	ting Sorg former Bs		9 76 72 74 10 88 80 86 DIVISION
as PR	ACTICE E	tiplice	tion t		88 + 8 = 24 + 8 = 56 + 8 =
8 8 <u>×8 ×</u> 9	8 1 16 18 14 x 9 3 24 21 23 why and the		10 do more	8x6= Sub court by da: Multipli	cation by 8s
8 C 8	x 2 4 40 56 36 48 5 48 43 46 6 56 36 48	-hage wo		X 25	8 8 X 3 =
8 ×10	Multiplication by 8s	Sky cause by So:	🦉 🍼 🔆	0 8x1 = 8x	7 = 8 ⊻8 11 8
8 XT	$\frac{8 \times 8 =}{8 \times 11 = \frac{\times 3}{\times 4}} = \frac{8}{\times 4}$	Q J 🚿	· · · · · · · · · · · · · · · · · · ·	×8 ×8	8×11=
MULTIPLICAT	¥ 8×2 =	1	~		ION PRACTICE
8x2= 8x7=	$8 \times 4 = 8 \frac{8}{\times 6} \frac{\times 7}{8 \times 9} = 8$	MULTIPLICATION PRACT		PAGES 8)16 8)	40 8)56
9x8=	8 x 10 = 8 💥 ***	8x4+ tið 6x5=	No court by by:	dede devide	manag
8x11= 4x6= -	<u>×5</u> ×9	7x8=8x6= 3x8=8x6=	8x5, 8x7, 8x9, 8x9, 8x3,	8)72 8)	24 8)8
	$8 \times 6 = \frac{\times 4}{\times 1}$	2x8= 8x7= 5x8= 6x7= 6x8=8x8=	544 Cours by 61: 8x11:	8)32 8)	40 8)64
	8 x 3 = 8 8 x 107	6x8= 8x8= 0x8= %_ = 6x3=	Ship Country 4r; 6xBc		
	8 x 5 = x 7	6x4= 6x4= 6x9= 6x9=	14. 7. 4x9.	8)48 8)	54 8) 88
		8x8= 8x9= 32+8= 72 +8=	- 4x2-		¥.
Made	y Liesl at	88+8= 8+8=	61.1	4)80 8	72 8)32

Here is a glimpse of the Doodle Animal Multiplication Review Packet that is included in the <u>Multiplication bundle</u>:



<u>Learning the Multiplication Tables 2s thru 9s</u> or you can purchase our Multiplication Bundle in <u>Our Store</u>.